LUXA 103-100 UA WH

Item no.: 1030045



Presence and motion detectors Indoor detectors

Description

- Passive infra-red motion detector
- Circular detection area 360°, up to Ø 12 m (113 m²) at mounting height 3 m
- 1 channel light (Relay, 230 V) with acoustic function
- Activation by the PIR sensor and deactivation by the microphone (microphone can also be deactivated)
- Flexible installation options, ceiling installation using clamping brackets as well as flush-mounted or surface mounting using the optional surface frame
- Mixed light measurement suitable for the control of fluorescent, incandescent and halogen lamps
- Zero-cross switching
- Detection area can be limited using three enclosed segments
- Instant start-up possible via factory preset
- No unintentional adjustment due to covered up controls
- Adjustable brightness switching value and switch-off delay
- Sensitivity can be reduced to limit detection area
- Pulse function
- Test function

Technical data

	LUXA 103-100 UA WH	
Operating voltage	230 V AC	
Frequency	50 – 60 Hz	
Stand-by consumption	~0.5 W	
Light measurement	Mixed light measurement	
Number of channels	1	
Colour	White	
Switching output	Light	
Installation type	Ceiling installation	
Setting range brightness	10 – 2000 lx	
Detection angle	360°	
Installation height	2.5 – 3 m	
Light switch-off delay	5s-30 min	
Incandescent/halogen lamp load	2000 W	

	LUXA 103-100 UA WH		
Fluorescent lamp load (conventional) parallel-corrected	900 VA 100 µF		
LED lamp < 2 W	35 W		
LED lamp 2-8 W	400 W		
LED lamp > 8 W	400 W		
Lamps	Incandescent/halogen lamps, fluorescent lamps, Energy saving lamps, LEDs		
Detection range	113 m² (ø 12 m 360°)		
Remote controlled	_		
Ambient temperature	-20°C 45°C		
Protection class	II		
Type of protection	IP 40 (when fitted)		

Subject to technical changes and misprints additional information at: www.theben.de/product/1030045 The load data are determined with exemplary selected illuminants and are therefore typical data due to the large number of available products.

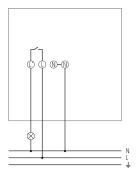


LUXA 103-100 UA WH Item no.: 1030045

energy saving comfort

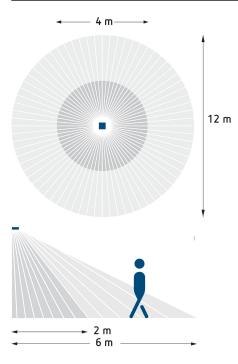
1101110.. 1050045

Connection example



Detection range for planning applications

Mounting height (A)	Diagonally (t)	Head on to (R)
2.5 m	12 m	4 m

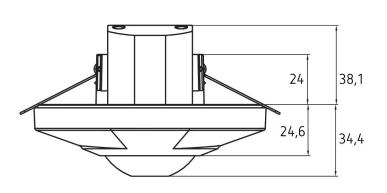


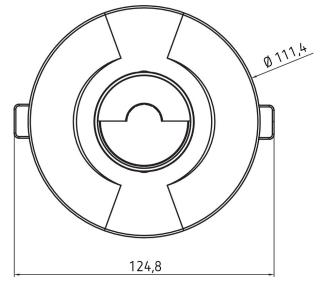
LUXA 103-100 UA WH

Item no.: 1030045



Scale drawings





Accessories

Surface frame LUXA 103-100 U Item no.: 9070986

Surface frame 100A WH Item no.: 9070819



